




CONNECTING EARMUFFS



CONFIGURATION NOTICE: This document contains operational information related to the Silynx C4OPS® Headset. The information contained herein is for the operation and support of the C4OPS® Headset.

PROPRIETARY NOTICE: This document contains information that is proprietary to Silynx Communications, Inc. It is furnished solely for operation and support purposes and is not provided for reprocurement purposes. All reprocurement and manufacturing rights are expressly reserved by Silynx Communications, Inc. and no such use may be made of this document, either directly or indirectly, without the prior written consent of an authorized official of Silynx Communications, Inc.



C40PS FAST GUIDE



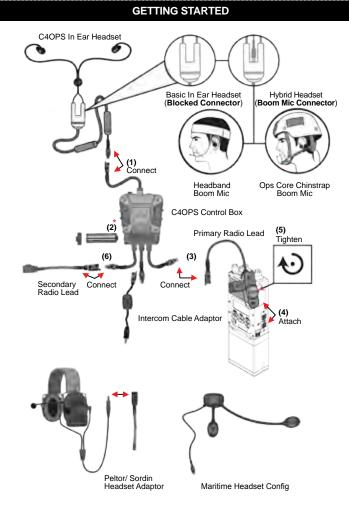
www.silynxcom.com

1.866.325.1731 | customersupport@silynxcom.com 9901 Belward Campus Drive Suite 150 Rockville, MD 20850

OPERATING C40PS®

MOUNTING THE CONTROL BOX

BASIC FUNCTIONS



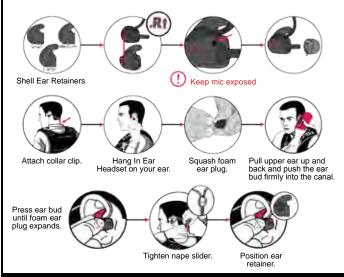
*1.5V AA Lithium battery NOTE: No battery needed if using MBITR side connector.

C4OPS CONTROLS

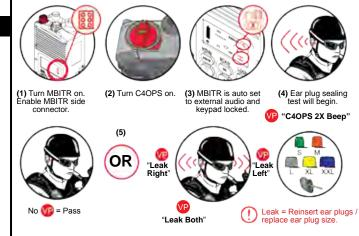


Zipties Zipties Zipties

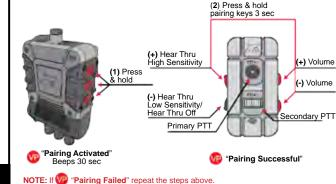
INSERTING EAR BUDS



EAR BUD LEAK TEST



PAIRING DUAL WIRELESS PTT [DWPTT]



HEAR THRU LEVEL

VOLUME LEVEL



CHANNEL SELECTION VOICE PROMPT VOLUME LEVEL



EXTRAS





